

Cradle Mount 700ES Mini



SERIES D


Specification Sheet

HEAT SEAL INNOVATION — THE INDUSTRIES ONLY NSF CERTIFIED & ENERGY SMART OVERWRAPPER

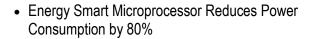
FEATURES

Innovative Seal Plate Design with 10
Independent Heat Zones that Allow for Continued
Use of Seal Plate in the Event of Damage
Without Immediate Replacement

 Polyamide Film Wrap Seals & Protects Seal Plate from Moisture



• Dual LED Light Indicator Indicates Heating Status



• Local Utility Rebates may be Available





MODEL SPECS

MODEL		700ES Mini
FILM MOUNT		Cradle System
FILM CAPACITY		13" Maximum Roll Width, 9" Maximum Roll Diameter
SEAL PLATE		6" x 15"
OVERALL DIMENSIONS	Intertek	23.5" D, 15.5" W, 5" H (60 D, 40 W, 13 H cm)
ELECTRICAL SPECIFICATIONS	115 Volt, 60Hz, 132 Watts	
WEIGHT		23 lbs. (13kg)
OTHER FEATURES		No Assembly Required, Quick Film Changeover
COMPARABLE TO		625A Mini





Cradle Mount 700ES Mini



SERIES D

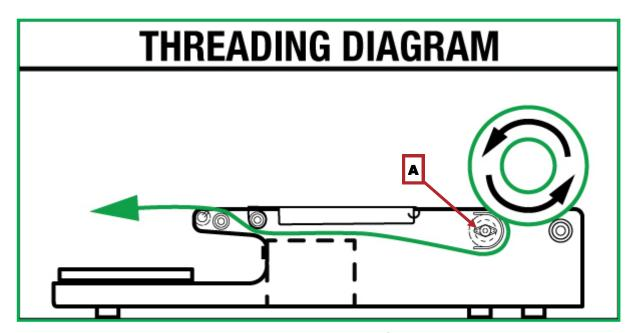
OTHER FEATURES

- Square Edged Hot Rod Cuts Film with Ease
- Circuit Breakers Allow for Fast, Easy Reset and Low Maintenance
- Rigid Aluminum and Stainless Steel Construction
- Supplied with a Replaceable Non-Stick Cover to Maintain a Hygienic Sealing Surface

SERIES D REPLACEMENT PARTS

6" x 15" Circuit Board (1818-037) **Series D Seal Plate 6" x 15"** (6137-245)

Square Film Cut Off Rod (1824-031)



FILM THREADING

1. Facing the tension knob (A) side of the machine, the film should come off the roll counter-clockwise and pass in-between the two rollers it sits on.

2

- 2. Pull the film under the wrapping bridge and cut it with the hot rod.
- 3. The black tension knob (A) can be adjusted for proper tension on the film.

